

ECLIPSE PROJECT

CONCEALED HINGES FOR INTERNAL DOORS

MADE IN ITALY



AGB
Open, Close, Live





CONCEALED HINGES

ECLIPSE

INVISIBLE FROM OUTSIDE, IMPROVES THE DOOR DESIGN

AGB introduces the ECLIPSE project: the range of concealed hinges for internal doors combines design, technological functionalities and installation simplicity.

This quality has been possible thanks to the knowledge grown up by AGB in 70 years of experience.



AGB: A PARTNER WITH AN INTEGRATED VISION OF THE DOOR SYSTEM









ADVANTAGES OF THE ECLIPSE RANGE FOR ALL THE INTERNAL DOORS



ADJUSTMENTS

The adjustments of the Eclipse range have been created to ensure a long-lasting stability and simplicity of use (just one key for all adjustments), as the cyclic tests demonstrate, according to the regulation EN 1935, and the EAD regulations 020001-01-0405.



RANGE

Few codes to be managed, many applications for doors in wood and aluminium, fire resistant, reversible and flush doors to the wall. A complete range with specific jigs for every model.



FINISHES

The Eclipse range offers up to 10 finishes. It is possible to customise the hinges finish without changing the high level of corrosion resistance.

All finishes have been tested in salt spray according to the regulation EN 9227.



SIMPLICITY OF MANAGEMENT AND INSTALLATION

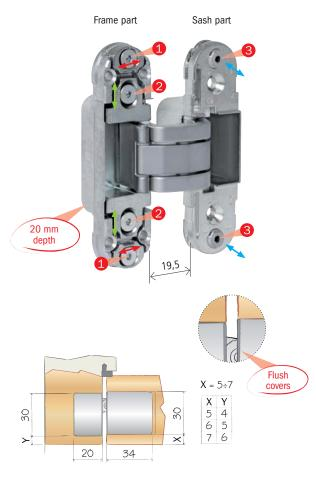
The whole Eclipse range is made up of non-handed hinges. Moreover, sash and frame parts can be installed separately during production and joined on-site. The management of orders, warehouse and installation become more simple and fast.

ECLIPSE 2.0

Hinge for flush doors







- The covers hide the screws and preserve the door design even when the sash is open.
- Flush covers in plastic material.

- Three adjustments completely independent using a unique 3 mm Allen key:
 - pressure adjustment ±1 mm 1;
 - vertical adjustment ± 2 mm 2;
 - horizontal adjustment ± 1,5 mm 3.



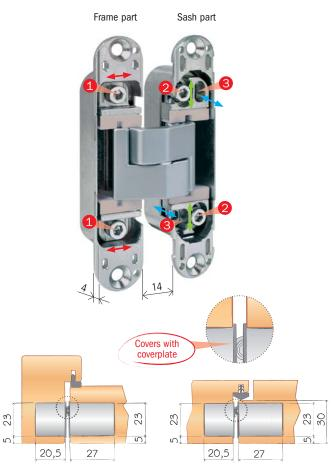






Hinge for flush doors with or without rebate





- Ideal even for aluminium frames, thanks to the 4 mm thickness of the hinge fastening.
- Completely invisible thanks to reduced dimensions.
- Covers in plastic material with coverplate.

- Three adjustments completely independent using a unique 3 mm Allen key:
 - pressure adjustment ±1 mm 1;
 - vertical adjustment ± 2 mm 2;
 - horizontal adjustment ± 1,5 mm 3.



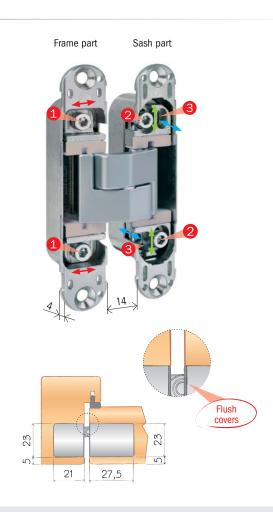






Hinge with metal covers for flush doors with or without rebate





- Ideal even for aluminium frames, thanks to the 4 mm thickness of the hinge fastening.
- Completely invisible thanks to reduced dimensions.
- Flush metal and plastic covers.

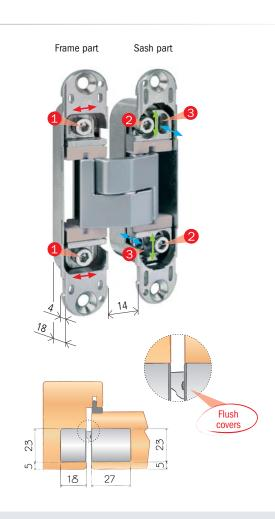
- Three adjustments completely independent using a unique 3 mm Allen key:
 - pressure adjustment ±1 mm 1;
 - vertical adjustment ± 2 mm 2;
 - horizontal adjustment ± 1,5 mm 3.





Hinge with metal covers for flush doors with or without rebate and reduced frame





- Reduced depth on frame side for applications on minimal wooden and aluminium profiles.
- Completely invisible thanks to reduced dimensions.
- Flush metal covers.

- Three adjustments completely independent using a unique 3 mm Allen key:
 - pressure adjustment ±1 mm 1;
 - vertical adjustment ± 2 mm 2;
 - horizontal adjustment ± 1,5 mm 3.

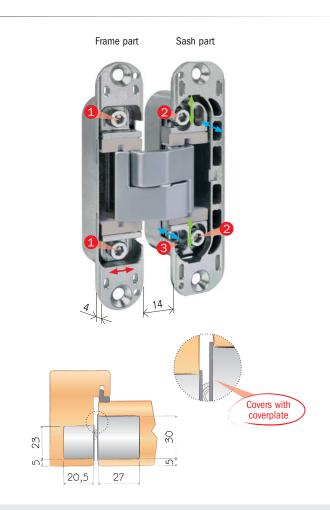






Hinge for flush doors with 38-40 mm thicknesses and covers with coverplate





- Covers in plastic material with coverplate.
- It allows to keep the handle height unchanged, even turning the sash vertically.
- With the same milling of the frame, it allows to realise flush doors with and without rebate, in wood or aluminium frame.
- Three adjustments completely independent using a unique 3 mm Allen key:
 - pressure adjustment ±1 mm **①**;
 - vertical adjustment ± 2 mm 2;
 - horizontal adjustment ± 1,5 mm 3.

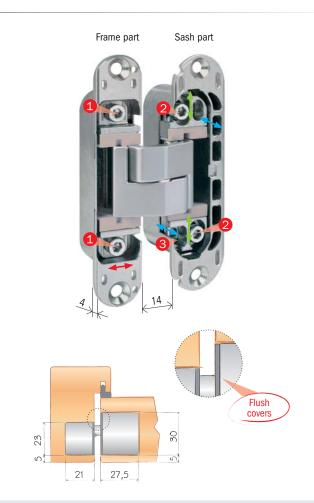


for wooden doors



Hinge for flush doors with 38-40 mm thicknesses and flush covers





- Flush covers in plastic material.
- It allows to keep the handle height unchanged, even turning the sash vertically.
- With the same milling of the frame, it allows to realise flush doors with and without rebate, in wood or aluminium frame.
- Three adjustments completely independent using a unique 3 mm Allen key:
 - pressure adjustment ±1 mm 1;
 - vertical adjustment ± 2 mm 2;
 - horizontal adjustment ± 1,5 mm 3.

ACCESSORIES FOR INTERNAL DOORS



BEAK

The beak avoids sash deformations caused by humidity or high heights.

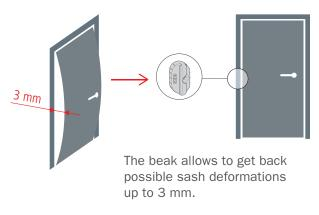
The beak is compatible with: Minimal Plus, Minimal, Easy-Fix, Easy-Matic and Alutop.

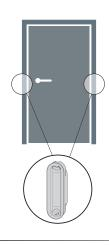




Sash part

Frame part





The frame milling of lock and hinge sides is the same.



JIGS

Single and double jigs available for every model.



FRAME CAPS FOR ECLIPSE 3.0, 3.1, 3.2 AND 3.4

In flush doors, the frame cap allows to cover the hole of the frame part to prevent dirt intrusion during the installation to the wall.

AVAILABLE RANGE OF FINISHES



FINISHES FOR METAL COVERS

- 03. Enamelled brass plated I 06. Nickel plated I 13. Satin nickel plated I 34. Matt chromium plated I
- 22. Enamelled bronze plated | 72. Matt antique brass plated | 93. Black | 91. White RAL 9010.



FINISHES FOR COVERS IN PLASTIC MATERIAL

- 03. Enamelled brass plated | 06. Nickel plated | 34. Matt chromium plated | 44. Grey |
- 22. Enamelled bronze plated | 93. Black | 91. White RAL 9010.

GUIDE TO CHOOSE THE ECLIPSE HINGE

	TECHNICAL INFORMATION						
	/kg\	\			FLUSH	SURFACE MOUNTED	
ECLIPSE Models	CAPACITY	ADJUSTMENTS	OPENING	MAX. EXTENSION	COVERS APPLICATION		
2.0	∬ x 3 = 60 kg	3	180°	19,5 mm	•		
	x 2 = 40 kg						
3.0	∬ x 3 = 60 kg	3	180°	14 mm			
	∬ x 2 = 40 kg						
3.1	x 3 = 60 kg	3	180°	14 mm			
	∬¶ x 2 = 40 kg	3					
3.2	∭ x 3 = 60 kg	3	180°	14 mm			
	x 2 = 40 kg	3					
3.3	x 3 = 60 kg	2	180°	14 mm			
	∬ x 2 = 40 kg	3					
3.4	∬ x 3 = 60 kg	3	180°	14 mm			
	∬ x 2 = 40 kg						

	APPLICATIONS	CERTIFICATIONS							
		(L)	EN 1634	ift ROSENHEIM					
FLUSH DOORS WITH REBATE	FLUSH DOORS WITHOUT REBATE	ALUMINIUM FLUSH DOORS	FIRE AND SMOKE RESISTANT DOORS	EAD 020001-01-0405 EN 1935					
	•								
•	•	•	30 min	•					
	•	•		•					
•	•	•	30 min	•					
•	•	•							
	•	•							



Open, Close, Live

Alban Giacomo spa Via A. De Gasperi, 75 36060 Romano d'Ezzelino (VI) Italy +39 0424 832 832 www.agb.it - info@agb.it

